From: Tim P Clark

To: Robard Williams; Kevin Coffey

Subject: Fw: On-Site Primary Dealer Update: June 19

Date: 06/20/2008 08:58 AM

Attachments: IB Financing Liquidity Master New.pdf

this is not sounding good at all...

---- Forwarded by Tim P Clark/BOARD/FRS on 06/20/2008 08:57 AM -----

Kirsten Harlow/NY/FRS@FRS

06/19/2008 09:06 PM

To Adam J Weisz/NY/FRS@FRS, Alexander J

Psomas/NY/FRS@FRS, Amy White/NY/FRS@FRS,

Angela MIKNIUS/NY/FRS@FRS, Arthur

Angulo/NY/FRS@FRS, Brian Begalle/NY/FRS@FRS,

Brian Peters/NY/FRS@FRS, Christopher

Calabia/NY/FRS@FRS, Daniel Sullivan/NY/FRS@FRS,

Denise Goodstein/NY/FRS@FRS, Dennis

Herbst/NY/FRS@FRS, Dianne Dobbeck/NY/FRS@FRS, Elizabeth Tafone/NY/FRS@FRS, Gerard

Dages/NY/FRS@FRS, Helen Mucciolo/NY/FRS@FRS,

Homer Hill/NY/FRS@FRS, James P

Bergin/NY/FRS@FRS, Jan Voigts/NY/FRS@FRS, Jeffrey Kowalak/NY/FRS@FRS, Jim Mahoney/NY/FRS@FRS,

John Leiby/NY/FRS@FRS, JohnP

McGowan/NY/FRS@FRS, Jonathan

Stewart/NY/FRS@FRS, Kevin Coffey/NY/FRS@FRS,

Kevin Messina/NY/FRS@FRS, Kirsten

Harlow/NY/FRS@FRS, Lance Auer/NY/FRS@FRS,

Michael Holscher/NY/FRS@FRS, Robard

Williams/NY/FRS@FRS, Sarah Dahlgren/NY/FRS@FRS,

Steven J Manzari/NY/FRS@FRS, Theodore

Lubke/NY/FRS@FRS, Til Schuermann/NY/FRS@FRS, Tim P Clark/BOARD/FRS@BOARD, Timothy

Geithner/NY/FRS@FRS, William

BRODOWS/NY/FRS@FRS, William

Rutledge/NY/FRS@FRS, YoonHi Greene/NY/FRS@FRS

Subject On-Site Primary Dealer Update: June 19

Kirsten J. Harlow Federal Reserve Bank of New York (212) 720-2912 kirsten.harlow@ny.frb.org

ON-SITE TEAMS REPORT

Counterparty Credit Issues for Secured and Unsecured Financing/Other **Lehman:** Acknowledged trading issues with four financial institutions: **Natixis** (eliminating all activity with Lehman), **Santander**, **Wespac**, and **Commonwealth** Bank of Australia.

Merrill: Since June 13 the total repo book declined by \$39 billion to \$196 billion and will continue to lower \$11 billion more going into guarter end on June 27. Management intends on reducing the size of its balance sheet usage through customer matched repo/reverse repo activity.

Parent Company Liquidity Pool

Merrill: Operating cash and liquidity at the holding company increased by \$5 billion closing at \$66.1 billion on Wednesday. The major inflows consisted of \$1.8 billion from domestic stock loan, \$1.1 billion from equity triparty, \$900 million from ML Pro (unwinding of short positions), \$ 500 million from corporate services triparty and \$500 million back from prior day government fails.



IB_Financing_Liquidity_Master_New.pdf

Comments Submitted by CPC Teams

JPMC: Some large pension funds and some smaller Asian central banks are specifying (or tightening the standards on) what classes of assets they will accept. Some are switching to repo only, and away from ABCP and Time Deposits. JPMC indicated that it will indemnify against losses on some of these counterparties (the names which are coming up in the market as generating the most concerns are Lehman and Merrill). Despite JPMC's indemnification, certain investors are still refusing to deal with these seemingly weak counterparties.

Citi: has decided to reduce total clearing/settlement lines to **Lehman** from approximately \$20 billion to around \$10-12 billion. Further, **Lehman** has agreed to place \$2 billion cash with Citi, not as collateral but in case of difficulties. The cash could also be used to fund any intra-day credit extensions. It should be noted that Citi is Lehman's largest clearer outside the United States. Tom said this approach will also be applied to the other 3 major Broker/Dealers.

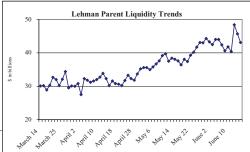
KEY METRICS: PRIMARY DEALER FINANCING AND LIQUIDITY

June 19, 2008

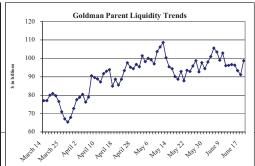
Preliminary

The first two columns below present secured and unsecured financing that did not roll on the day noted, as well as any reductions in credit lines, as reported to the on site FRBNY staff. A dash in the secured and unsecured columns indicates that there were no counterparty turndowns on that date. The third column presents maturity of the total outstanding CP, while the fourth column displays the parent company liquidity pool.

LEHMAN					
	Secured Financing	Unsecured Financing	CP: O/N as a	Parent Co. Liquidity Pool	
(\$ in billions)	Did not roll	Did not roll	% of Total	(EOD)	
June 6	-	0.5	41%	42 4	
June 9	1 7	1 3	33%	40 6	
June 10	-	0 1	37%	41 8	
June 11	0 3	-	37%	40 4	
June 12	0 4	-	42%	48 4	
June 13	3 0	1 7	21%	45 7	
June 16			25%	42 6	
June 17			18%	41 5	
June 18	90	0 1	31%	43 1	



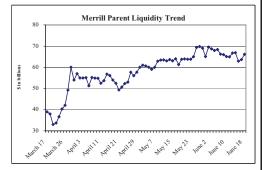
GOLDMAN SACHS				
	Secured Financing	Unsecured Financing		Parent Co. Liquidity Pool
(\$ in billions)	Did not roll	Did not roll	CP WAM	(EOD)
June 5	-	0 1	31	103 5
June 6	-	0 4	30	99 0
June 9	-	ı	31	102 9
June 10	1 3	-	30	96 1
June 11	0.8	-	30	96 2
June 12	-	-	30	96 7
June 13	-	1 0	32	96 3
June 16	-	-	32	93 3
June 17	-	2 5	32	91 2
June 18	-	0 2		98 7



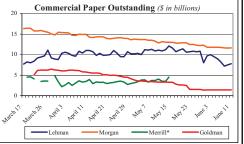
MORGAN STANLEY					
	Secured	Unsecured		Parent Co.	
	Financing	Financing		Liquidity Pool	
(\$ in billions)	Did not roll	Did not roll	CP WAM	(EOD)	
June 6	-	-	63	85 3	
June 9	-	-	61	90 1	
June 10	-	-	60	80 7	
June 11	-	-	60	83 1	
June 12	-	-	59	81 2	
June 13	-	-	62	80 7	
June 16	-	-	62	80 7	
June 17	-	-	61	79 1	
June 18	-	-	63	77 6	



MERRILL LYNCH					
	Secured Financing	Unsecured Financing	Parent Co. Liquidity		
(\$ in billions)	Did not roll	Did not roll	Pool (EOD)		
June 6	-	-	66 2		
June 9	-	0 3	66 0		
June 10	-	0 2	65 1		
June 11	-	0 0	64 9		
June 12	-	0 4	66 7		
June 13	-	-	66 9		
June 16	-	-	62 9		
June 17	-	-	63 6		
June 18	-	-	66 1		



COMMERCIAL PAPER OUTSTANDING				
(\$ in billions)	Lehman	Morgan	Merrill*	Goldman
June 6	8 2	11 8		1 4
June 9	7 2	11 6	3 8	1 4
June 10	7.5	11 6		1 4
June 11	7.8	11 6		1 4
June 12	7 9	11 6		1 4
June 13	6 1	11 1	3 1	1 4
June 16	5 6	10 8		1 7
June 17	5 6	10 9		1 7
June 18	6.5	10 8		
* Only represe	nts CP outstand	ing for the next	two weeks	



Source: Estimated from IB reports and onsite team updates; data supporting secured / unsecured may be incomplete